

Open Ended Fund investing in Shariah Compliant Saudi Equities

INVESTMENT PROFILE

ANB Invest Fund Manager Saudi Riyal Base Currency Inception Date 08 May 2016 Inception Price 10.0000 Unit Price at 30/06/2022 12.7637 Time Horizon / Risk Long Term / High Risk

Benchmark ANB Saudi Shariah IPO Index

(S&P)

Min Subscription SAR 7,500

SAR 2,000 Min Additional Subscription

Min Redemption SAR 2,000

Valuation Day Daily

Cut-off Time 13:00PM (Riyadh time), one business

day preceding valuation day

Payment Date Up to 4 business days from next

valuation day

Management Fee 1.50% of NAV annually

Subscription Fee A one-time fee of up to 2.00%

Early Redm. Fee 0.25% if units are redeemed within

30 days of purchase

FURTHER INFORMATION

Head Office	(011) 406 2500
Telephone No.:	8001240055
Sales:	8001240055
Website:	www.anbinvest.com.sa

FUND CODE

Institution	Code
Reuters	
Zawya	
Morningstar	
Bloomberg	MUBIPOF

DISCLAIMER

Past performance figures are not indicative of future performance. Potential investors should be aware that the price of units are subject to change & are not

Please refer to the Terms & Conditions for further fund information.

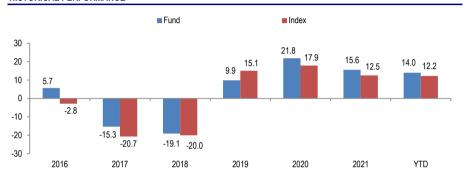
INVESTMENT OBJECTIVE & STRATEGY

Investment objective of the fund is long-term capital growth through investments in Shariah compliant IPOs/ right issues in Saudi Stock Market. In addition, fund can invest in newly listed companies with a max. of 5 years listing age, funds which have same investment objectives and shariah compliant money market instruments.

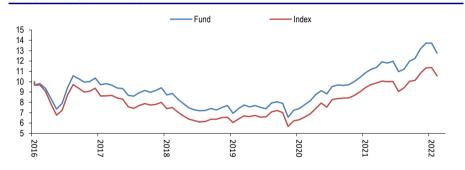
CUMULATIVE PERFORMANCE

	1Q22	2Q22	3Q22	4Q22	1 Year	3 Years	5 Years	Since Incep.
Fund	17.79	-3.21	-	-	14.09	72.44	30.11	27.64
Index	15.14	-2.53	-	-	8.52	65.08	22.24	5.60

HISTORICAL PERFORMANCE

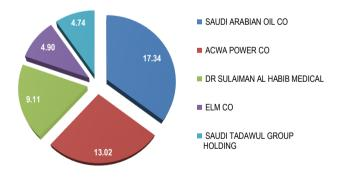


PERFORMANCE SINCE INCEPTION



TOP FIVE HOLDINGS (%)

Others



7.9

SECTOR WEIGHTING (%)		Risk Ratio				
Energy	17.3					
Utilities	14.0		1 year	3 years	5 years	
Software & Services	10.0		-	-	-	
Health Care Equipment & Serv	9.1	Standard Deviation	17.33	18.13	17.21	
Food & Staples Retailing	7.9					
Real Estate	7.4	Sharp Ratio	0.83	1.30	0.26	
Consumer Services	6.9	•				
Diversified Financials	6.4	Information Ratio	1.16	0.47	0.34	
Cash	5.1					
Insurance	4.0					
Media & Entertainment	3.9					